

Fund Fact Sheet | 27 March 2025 REKSA DANA INDEKS BNI AM SRI KEHATI KELAS R1

Index Fund

Effective Date	19-Dec-22
Effective Letter	S-1122/PM.21/2022
Launch Date	14-Jul-23
Туре	Index Fund
NAV/Unit	804.06
Total NAV	101,592,062,080
Total NAV (All Classes)	123,782,029,488
Currency	Rupiah
Minimum Investment	Rp10,000
Total Units Offered	5,000,000,000
NAV Calculation	Daily
Subscription Fees	Max. 2%
Redemption Fees	Max. 2%
Switching Fees	Max. 2%
Management Fees	Max. 3% p.a.
Custodian Fees	Max. 0.25% p.a.
ISIN Code	IDN000498409
Mutual Fund Ownership	Can be accessed from
	https://akses.ksei.co.id

Main Risks

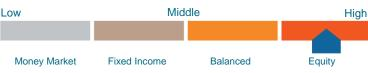
· Changing economic and political condition risks

- Default risks
- Liquidity risks
- · Volatility risks
- Full closures risks
- Currrency risks

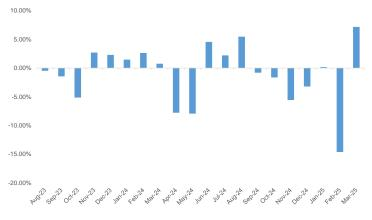
Risk Profile

Risk level

Risk Classification



Monthly Fund Performance in The Last 5 Years



Mutual Fund Performance

Date: 27-Mar-25								
Performance	YTD	1 Mo	3 Mo	6 Mo	1 Yr	3 Yr	5 Yr	Since Inception
Mutual Fund	-8.35%	7.16%	-8.35%	-17.62%	-21.84%			-19.59%
Benchmark*	-8.53%	6.90%	-8.53%	-18.25%	-23.68%			-22.69%
	Month	Return						
Best month	Mar-25	7.16%						
Worst month	Feb-25	-14.63%						
*Benchmark: SRI KE	HATI Index							
In accordance with O.K. regulations, proof of confirmation of purchase, transfer, redemption transactions is								

In accordance with OJK regulations, proof of confirmation of purchase, transfer, redemption transactions is valid proof of Unit Penyertaan ownership, which is issued by the Custodian Bank which can be viewed via the https://akses.ksei.co.id page.

Disclaimer: INVESTMENT THROUGH MUTUAL FUNDS CONTAINS RISK. BEFORE DECIDING TO INVEST, PROSPECTIVE INVESTORS MUST READ AND UNDERSTAND THE PROSPECTUS. PAST PERFORMANCE DOES NOT GUARANTEE/REFLECT PERFORMANCE INDICATIONS IN THE TIME TO COME. OTORITAS JASA KEUANGAN DOES NOT GIVE A STATEMENT TO APPROVE OR NOT APPROVE THIS FUND, AND DOES NOT GIVE A STATEMENT ABOUT THE TRUTH OR ADEQUACY OF THIS FUND'S PROSPECTUS. EVERY STATEMENT THAT CONTRADICT THE PREVIOUS STATEMENTS IS A LAW VIOLATION. MUtual Funds are not and the products insued by Sales/Banking Agents. An Investment Fund Selling Agent is not responsible for the demands and risks of managing the portfolio of mutual funds carried out by the Investment Manager. This product information summary does not replace the Mutual Fund Prospectus and is prepared by PT BNI Asset Management only for information needs and does not constitute a form of offer to buy or demand to sell. All information contained in this document is presented correctly. If necessary, investors are advised to seek professional opinion before making an investment decision. Past performance is not necessarily a guide to future performance, nor is it an estimate made to provide an indication of future performance or trends. PT BNI Asset Management as the Investment Manager is licensed and supervised by the OJK.

@bniassetmanagement

For more information visit www.bni-am.co.id

PT BNI Asset Management is licensed and supervised by Otoritas Jasa Keuangan

f BNI Asset Mgmt

PT BNI ASSET MANAGEMENT

Centennial Tower, 19th Floor Jln. Gatot Subroto Kav 24 & 25 Jakarta 12930 T. +62-21 2996 9646 (Hotline) / F. +62-21 2996 9647 E. customerservices@bni-am.co.id

BNI Asset Management Profile

PT BNI Asset Management is one of the largest asset management companies in Indonesia with experience over 20 years since its establishment as the asset management division of PT BNI Securities in 12 April 1995. The company spun off from PT BNI Securities in 2011, and had earned its license as Investment Manager from Bapepam-LK (No. KEP-05/BL/MI/2011, dated 7 July 2011). Currently, the company is managing 80 (eighty) mutual fund products.

Investment Objectives

Get an added investment value that is equivalent to the stock price performance of the SRI KEHATI Index.

Investment Policy

Minimum 80% of Net Asset Value on equity instruments. Maximum 20% on cash and/or domestic money market instruments



High

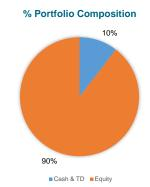
E

E

EEEE

F

QUITY	BBRI (14.54%)
QUITY	BMRI (14.18%)
QUITY	BBCA (13.26%)
QUITY	TLKM (12.67%)
QUITY	BBNI (8.33%)
QUITY	UNTR (4.11%)
QUITY	INDF (3.98%)
QUITY	ICBP (3.08%)
QUITY	KLBF (2.79%)
QUITY	ANTM (1.82%)



Custodian Profile

Standard Chartered Bank (Jakarta Branch) has been approved as custodian based on the Decree of the Chairman of the Capital Market Supervisory Agency Number Kep-35/PM.WK/1991 since June 26th, 1991, and is therefore registered and supervised by The Financial Services Authority (OJK).

