

Fund Fact Sheet | 28 February 2023

BNI-AM DANA PENDAPATAN TETAP MAKARA INVESTASI

Fixed Income Fund

Effective Date 09-Nov-16 Effective Letter S-664/D.04/2016 Launch Date 01-Dec-16 Fixed Income Fund Type NAV/Unit 1.229.13 Total NAV 305.929.739.826.08 Currency Rupiah Rp10.000 Minimum Investment **Total Units Offered** 5,000,000,000 **NAV Calculation** Daily Max. 2% Subscription Fees **Redemption Fees** Max. 2% **Switching Fees** Max 2% **Management Fees** Max. 1.50% p.a **Custodian Fees** Max. 0.9% p.a ISIN Code IDN000267705 **Mutual Fund Ownership** Can be accessed from https://akses.ksei.co.id

BNI Asset Management Profile

PT BNI Asset Management is one of the largest asset management companies in Indonesia with experience over 20 years since its establishment as the asset management division of PT BNI Securities in 12 April 1995. The company spun off from PT BNI Securities in 2011, and had earned its license as Investment Manager from Bapepam-LK (No. KEP-05/BL/MI/2011, dated 7 July 2011). Currently, the company is managing 80 (eighty) mutual fund products.

Investment Objectives

Getting interests and principal values appreciation (in the case of debt securities or other possible instruments). Following investment in debt securities, stable growth in investment value is expected.

Investment Policy

Minimum 80% on fixed income instruments Maximum 20% on cash or other money market instruments

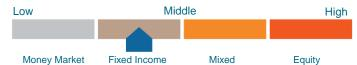
Main Risks

- · Changing economic and political condition risks
- Default risks
- Liquidity risks
- Volatility risks
- Full closures risks
- Currrency risks

Risk Profile

- Risk level Medium

Risk Classification

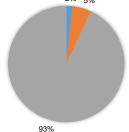


Top 10 Underlying Securities

Sinar Mas Agro (9.72%)
BPD Sulselbar (7.12%)
Chandra Asri Petrochemical (6.94%)
Indah Kiat Pulp & Paper (6.83%)
Pupuk Indonesia (6.41%)
PT Mora Telematika (5.52%)
Merdeka Copper Gold (5.39%)
Indah Kiat Pulp & Paper (5.02%)
Indonesia Eximbank (4.38%)
Bumi Serpong Damai (3.29%)

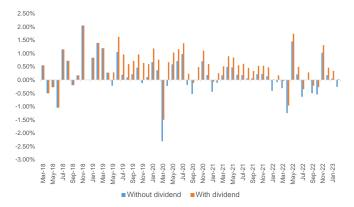


% Portfolio Composition



■ Cash & TD ■ Govt. Bonds ■ Corp. Bonds

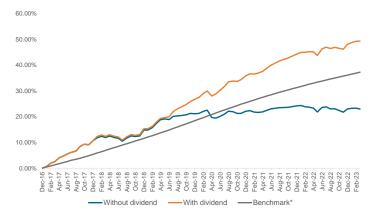
Monthly Fund Performance in The Last 5 Years



Custodian Profile

PT Bank CIMB Niaga Tbk is the first national private Custodian Bank that obtained approval from The Financial Services Authority (OJK) based on Capital Market and Financial Institution Supervisory Board (BAPEPAM & LK) number: KEP-71/PM/1991 dated August 22nd, 1991 as the Custodian Bank in the Capital Market.

Fund Performance vs Benchmark (Cummulative)



Mutual Fund Performance

Date.								
Performance	YTD	1 Mo	3 Mo	6 Mo	1 Yr	3 Yr	5 Yr	Since Inception
Mutual fund	-0.21%	-0.26%	-0.03%	-0.06%	-0.62%	0.37%	9.89%	22.91%
Mutual fund with dividend	0.37%	0.03%	0.84%	1.66%	2.82%	14.88%	32.83%	49.23%
Benchmark*	0.56%	0.28%	0.84%	1.69%	3.55%	14.17%	28.35%	37.21%

	Month	Without dividend	With dividend				
Best month	May-22	1.45%	1.74%				
Worst month	Apr-22	-1.25%	-0.97%				
*Benchmark: Average TD Bank Buku IV + 2% (Gross)							

Additional Info

YTM: 6.91%

- Current yield: 7.64%

INVESTMENT THROUGH MUTUAL FUNDS CONTAINS RISK, BEFORE DECIDING TO INVEST, PROSPECTIVE INVESTORS MUST READ AND UNDERSTAND THE PROSPECTUS. PAST PERFORMANCE DOES INVESTMENT THROUGH MUTUAL FUNDS CONTAINS RISK. BEFORE DECIDING TO INVEST, PROSPECTIVE INVESTORS MUST READ AND UNDERSTAND THE PROSPECTUS. PAST PERFORMANCE DOES NOT GUARANTEE/REFLECT PERFORMANCE INDICATIONS IN THE TIME TO COME. OTORITAS JASA KEUANGAN DOES NOT GIVE A STATEMENT TO APPROVE THE FUND, AND DOES NOT GIVE A STATEMENT ABOUT THE TRUTH OR ADEQUACY OF THIS FUND'S PROSPECTUS. EVERY STATEMENT THAT CONTRADICT THE PREVIOUS STAT EMENTS IS A LAW VIOLATION. Mutual funds are Capital Market products and not products issued by Sales/Banking Agents. An Investment Fund Selling Agent is not responsible for the demands and risks of managing the portfolio of mutual funds carried out by the Investment Manager. This product information summary does not replace the Mutual Fund Prospectus and is prepared by PT BNI As set Management only for information needs and does not constitute a form of offer to buy or demand to sell. All information contained in this document is presented correctly. If necessary, investors are advised to seek professional opinion before making an investment decision. Past performance is not necessarily a guide to future performance, nor is it an estimate made to provide an indication of future performance or trend s. PT BNI Asset Management as the Investment Manager is licensed and supervised by the

PT BNI ASSET MANAGEMENT Centennial Tower, 19th Floor Jln. Gatot Subroto Kav 24 & 25 Jakarta 12930 T. +62-21 2996 9646 (Hotline) / F. +62-21 2996 9647 E. customerservices@bni-am.co.id







